


First Trust Indxx Innovative Transaction and Process ETF • BLCK

Interim Management Report of Fund Performance June 30, 2022



INTERIM MANAGEMENT REPORT OF FUND PERFORMANCE June 30, 2022

First Trust Indxx Innovative Transaction and Process ETF (the "First Trust ETF")

This interim management report of fund performance contains financial highlights but does not contain the complete unaudited interim financial statements of the First Trust ETF. All references to dollars contained herein are to Canadian dollars.

Securityholders may also contact us to request a copy of the First Trust ETF's proxy voting policies and procedures, proxy voting disclosure record, or quarterly portfolio disclosures relating to the First Trust ETF by calling 1-877-622-5552, by writing to us at FT Portfolios Canada Co., 40 King Street West, Suite 5102, Scotia Plaza, Box 312, Toronto, Ontario M5H 3Y2 or by visiting our website at www.firsttrust.ca or SEDAR at www.sedar.com.

Forward-looking Statements

This document may contain forward-looking statements relating to anticipated future events, results, circumstances, performance or expectations that are not historical facts but instead represent beliefs regarding future events. By their nature, forward-looking statements are based on assumptions and are subject to inherent risks and uncertainties. There is significant risk that forward-looking statements will not prove to be accurate. Readers of this document should not place undue reliance on forward-looking statements as a number of factors could cause actual future results, conditions, actions or events to differ materially from the expectations, estimates or intentions expressed or implied in the forward-looking statements. These factors include but are not limited to market and general economic conditions, interest rates, foreign currency exchange rates, the extent of industry sector exposure, the performance of the securities of the issuers held in the portfolio and regulatory developments and the risks detailed in the First Trust ETF's prospectus. The Manager does not undertake and specifically disclaims any intention or obligation to update or revise any forward-looking statements, whether as a result of new information, future events or otherwise.

Investment Objective and Strategy

The fundamental investment objective of **First Trust Indxx Innovative Transaction and Process ETF** (the "First Trust ETF") is to replicate, to the extent possible, the performance of an innovative transaction and process index. Currently, the First Trust ETF seeks to replicate, to the extent possible, the performance of the Indxx Blockchain Index (the "Index"), provided by Indxx, LLC, net of expenses.

The investment strategy of the First Trust ETF is to obtain exposure to the Index by holding shares of a U.S.-listed index ETF, the First Trust Indxx Innovative Transaction & Process ETF ("Underlying Fund"), which replicates or substantially replicates the performance of the Index by directly holding the Constituent Securities of the Index. The First Trust ETF may also hold cash and cash equivalents or other money market instruments to fund current liabilities. The Index seeks to track the performance of exchange-listed common shares (or corresponding ADRs or GDRs) of companies in various industries with their primary listing in developed or emerging market countries that are actively using, investing in, developing or have products that are poised to benefit from blockchain technology and/or the potential for increased efficiency that it provides to various business processes. The Index seeks to include only companies that have devoted material resources to the use of blockchain technologies. However, the Index may contain securities of issuers whose primary business operations are not blockchain related or do not include blockchain related activities.

Risk

The risks associated with an investment in the First Trust ETF remain as discussed in the First Trust ETF's most recent prospectus. There have been no significant changes during the reporting period that affected the overall level of risk associated with the First Trust ETF.

Results of Operations

General

The First Trust ETF's net asset value as of June 30, 2022 was \$2,099,463 or \$22.10 per unit. The First Trust ETF's net asset value as of December 31, 2021 was \$2,924,176 or \$27.85 per unit.

For the six-month period ended June 30, 2022, the First Trust ETF paid total cash distributions of \$0.3793. In addition, the First Trust ETF declared cash distributions per unit of \$0.1700 for record date of June 30, 2022 with payment date of July 8, 2022.

Investment Performance

For the six-month period ended June 30, 2022, the First Trust ETF returned -19.52% compared to the S&P 500® Index (the "benchmark") total return of -18.26%. Unlike the benchmark, the First Trust ETF's return is net of fees and expenses.

The First Trust ETF's only holding, the Underlying Fund, held 103 equity securities as of June 30, 2022. The top ten equity holdings for the Underlying Fund accounted for 15.78% of the portfolio within the Underlying Fund.

The Underlying Fund underperformed the benchmark during the period primarily due to stock selection and an overweight allocation to Information Technology. Information Technology struggled during the period due to an unfavorable macroeconomic environment led by rising interest rates and high inflation. As such, positions in big technology names like Wipro, PayPal, and Advanced Micro Devices hurt performance. An additional source of underperformance included the appreciation of the U.S Dollar. Currency effects contributed to the underperformance as the U.S. dollar appreciated significantly relative to leading global currencies during the period. The underperformance was mitigated by an overweight in Financials and underweight positions in Consumer Discretionary and Communication Services.

The Underlying Fund's top five stocks by contribution to return were Mitsubishi UFJ Financial Group, Inc., AT&T Inc., Lockheed Martin Corporation, Deutsche Telekom AG, and BOC Hong Kong (Holdings) Limited. The bottom five

stocks by contribution to return were Public Joint Stock Company Gazprom, Sberbank of Russia, PayPal Holdings, Inc., Advanced Micro Devices, Inc., and NVIDIA Corporation.

Recent Developments

Since, early 2018, the First Trust ETF has given investors exposure to companies involved in the blockchain ecosystem, primarily in the Financials and Information Technology sectors. The first half of 2022 has seen a continuation of the downtrend in cryptocurrency prices that began in the fourth quarter of 2021. The so called "Crypto Winter" came with a wipeout of over \$2T of cryptocurrencies as several stablecoins such as TerraUSD imploded and vulnerable DeFi firms such as Celsius face bankruptcy. Cryptocurrencies are typically treated as risky assets and tend to experience deep selloffs along with high-multiple growth stocks. Non-fungible tokens (NFTs) have lost popularity as well, trade volumes in June were reported to be down 86% from their January 2022 highs as many enthusiasts have abandoned digital collectibles. Although retail interest in cryptocurrencies and NFTs has waned, enterprises continue to see potential for distributed ledger technology including use cases in smart contracts, digital personal identity, and supply chain logistics. In the event of a recession and crypto winter that eliminate companies and use cases that are least proven to add value, only the best capitalized, most resilient business models that adopt essential blockchain applications will emerge on the other side.

Related Party Transactions

FT Portfolios Canada Co. is the Manager of the First Trust ETF and is a Canadian affiliate of First Trust Advisors L.P., the investment advisor (the "Advisor") of the First Trust ETF.

Pursuant to terms of the declaration of trust of the First Trust ETF, the Manager provides or arranges for all management, administrative and other services required by the First Trust ETF. The Manager receives a management fee from the First Trust ETF. For further details, please see "Management Fees".

The Manager has retained the Advisor to provide certain services to the First Trust ETF pursuant to an investment advisory agreement. The Advisor receives advisory fees from the Manager out of the management fee.

Financial Highlights

The following tables show selected key financial information about the First Trust ETF and are intended to help you understand the First Trust ETF's financial performance for the past four years. This information is derived from the First Trust ETF's current unaudited interim and audited annual financial statements.

Net Asset Value per Unit

BLCK	Jun. 30, 2022	Dec. 31, 2021	Dec. 31, 2020	Dec. 31, 2019	Dec. 31, 2018 ^(a)
Net asset value, beginning of period/year (1)	\$27.85	\$24.17	\$20.91	\$17.70	\$20.00 ^(b)
Increase (Decrease) from operations:					
Total revenue	0.35	0.53	0.24	0.38	0.26
Total expenses	(0.06)	(0.09)	(0.07)	(0.09)	(0.06)
Realized gains (losses) for the period/year	0.26	0.02	0.24	0.22	-
Unrealized gains (losses) for the period/year	(6.01)	3.52	2.53	3.41	(3.07)
Total increase (decrease) from operations ⁽²⁾	\$(5.46)	\$3.98	\$2.94	\$3.92	\$(2.87)
Distributions:					
From income (excluding dividends)	(0.34)	(0.36)	(0.01)	(0.52)	(0.15)
From dividends	-	-	-	-	-
From capital gains	-	(0.01)	-	-	-
Return of capital	-	-	(0.05)	-	-
Total annual distributions ⁽³⁾	\$(0.34)	\$(0.37)	\$(0.06)	\$(0.52)	\$(0.15)
Net asset value, end of period/year (4)	\$22.10	\$27.85	\$24.17	\$20.91	\$17.70

- (a) December 31, 2018 does not relate to the full year as the First Trust ETF commenced operations on March 23, 2018.
- (b) Seed capital
- (1) This information is provided as at June 30, 2022 and December 31 of the period/years shown and is prepared under IFRS.
- (2) Net asset value and distributions are based on the actual number of units outstanding at the relevant time. The increase/decrease from operations is based on the weighted average number of units outstanding over the period/year.
- (3) Distributions were paid in cash or reinvested in additional units of the First Trust ETF, or both. Non-cash distributions are reinvested in additional units of the First Trust ETF and subsequently consolidated. Neither the number of units held by the unitholder, nor the net asset per unit of the First Trust ETF change as a result of any non-cash distributions.
- (4) This table is not intended to be a reconciliation of beginning to ending net asset value per unit.

Ratios and Supplemental Data

BLCK	Jun. 30, 2022	Dec. 31, 2021	Dec. 31, 2020	Dec. 31, 2019	Dec. 31, 2018
Net asset value (000's)	\$2,099	\$2,924	\$2,054	\$2,091	\$4,425
Number of units outstanding	95,000	105,000	85,000	100,000	250,000
Management expense ratio (1)	0.81%	0.81%	0.81%	0.81%	0.81%
Management expense ratio before waivers or absorption	0.83%	0.83%	0.84%	0.83%	0.83%
Trading expense ratio ⁽²⁾	0.00%	0.00%	0.00%	0.00%	0.00%
Portfolio turnover rate ⁽³⁾	0.29%	0.23%	0.62%	0.42%	0.25%

⁽¹⁾ Management expense ratio is based on total expenses (excluding commissions and other portfolio transaction costs) for the stated period/year, including the First Trust ETF's proportionate share of the MER of the Underlying Fund in which the First Trust ETF has invested, and is expressed as an annualized percentage of daily average net asset value during the period/year.

⁽²⁾ The trading expense ratio represents total commissions and other portfolio transaction costs expressed as an annualized percentage of daily average net asset value during the period/year. This includes the First Trust ETF's proportionate share of the commissions of Underlying Fund in which the First Trust ETF has invested.

⁽³⁾ The First Trust ETF's portfolio turnover rate indicates how actively the First Trust ETF's portfolio advisor manages its portfolio investments. A portfolio turnover rate of 100% is equivalent to the First Trust ETF buying and selling all of the securities in its portfolio once in the course of the period/year. The higher a First Trust ETF's portfolio turnover rate in a period/year, the greater the trading cost payable by the First Trust ETF in the period/year, and the greater the chance of an investor receiving taxable capital gains in the period/year. There is not necessarily a relationship between high turnover rate and the performance of a First Trust ETF.

Management Fees

The First Trust ETF will pay the Manager a management fee of 0.15% based on the average daily NAV of the First Trust ETF. The management fee, plus applicable taxes including HST, will be accrued daily and paid monthly in arrears. The Manager may, from time to time in its discretion, waive all or a portion of the management fee charged at any given time.

The First Trust ETF will bear the Underlying Fund's management fee of 0.65% per annum on average daily net assets on the First Trust ETF's portfolio assets invested in the Underlying Fund. Accordingly, the management fee cost to unitholders of their investment will be 0.80% per annum of NAV of the First Trust ETF plus applicable taxes.

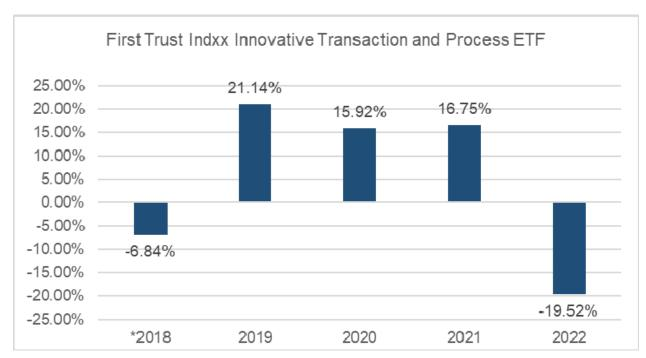
Past Performance

General

The past performance information shown assumes that all distributions made by the First Trust ETF in the period shown were reinvested in additional securities of the First Trust ETF. The performance information does not take into account sales, redemption, distribution or other optional charges that would have reduced returns or performance. How the First Trust ETF has performed in the past does not necessarily indicate how it will perform in the future.

Year by Year Returns

The bar chart below shows the First Trust ETF's performance for the six-month period ended June 30, 2022, for the years ended December 31, and for the period from commencement of operations to December 31, 2018 and illustrates how the investment fund's performance has changed from year to year. The chart also shows, in percentage terms, how much an investment made on the first day of each financial year would have grown or decreased by the last day of each financial year.



*First Trust ETF Commencement: March 23, 2018

Summary of Investment Portfolio

The table below sets out the percentage (based on total net asset value) of the First Trust ETF's holdings as at June 30, 2022. This summary of portfolio holdings may change due to ongoing portfolio transactions of the First Trust ETF. Daily and quarterly updates are available at www.firsttrust.ca.


Holdings	% of ETF Total Net Asset Value
First Trust Indxx Innovative Transaction & Process ETF	99.59%
Cash and Cash Equivalents	1.18%
Other Assets, Less Liabilities	-0.77%_
Total	100.00%


Portfolio Breakdown

The table below sets out the percentage (based on total net asset value) of the First Trust ETF's portfolio as at June 30, 2022.

Sector Weightings	% of ETF Total Net Asset Value
Exchange-Traded Fund	99.59%
Cash and Cash Equivalents	1.18%
Other Assets, Less Liabilities	-0.77%
Total	100.00%







FT Portfolios Canada Co.

40 King Street West, Suite 5102 Scotia Plaza, Box 312 Toronto, Ontario M5H 3Y2

www.firsttrust.ca