


First Trust Nasdaq Cybersecurity ETF • CIBR

Interim Management Report of Fund Performance June 30, 2022



INTERIM MANAGEMENT REPORT OF FUND PERFORMANCE June 30, 2022

First Trust Nasdaq Cybersecurity ETF (the "First Trust ETF")

This interim management report of fund performance contains financial highlights but does not contain the complete unaudited interim financial statements of the First Trust ETF. All references to dollars contained herein are to Canadian dollars.

Securityholders may also contact us to request a copy of the First Trust ETF's proxy voting policies and procedures, proxy voting disclosure record, or quarterly portfolio disclosures relating to the First Trust ETF by calling 1-877-622-5552, by writing to us at FT Portfolios Canada Co., 40 King Street West, Suite 5102, Scotia Plaza, Box 312, Toronto, Ontario M5H 3Y2 or by visiting our website at www.firsttrust.ca or SEDAR at www.sedar.com.

Forward-looking Statements

This document may contain forward-looking statements relating to anticipated future events, results, circumstances, performance or expectations that are not historical facts but instead represent beliefs regarding future events. By their nature, forward-looking statements are based on assumptions and are subject to inherent risks and uncertainties. There is significant risk that forward-looking statements will not prove to be accurate. Readers of this document should not place undue reliance on forward-looking statements as a number of factors could cause actual future results, conditions, actions or events to differ materially from the expectations, estimates or intentions expressed or implied in the forward-looking statements. These factors include but are not limited to market and general economic conditions, interest rates, foreign currency exchange rates, the extent of industry sector exposure, the performance of the securities of the issuers held in the portfolio and regulatory developments and the risks detailed in the First Trust ETF's prospectus. The Manager does not undertake and specifically disclaims any intention or obligation to update or revise any forward-looking statements, whether as a result of new information, future events or otherwise.

Investment Objective and Strategy

The fundamental investment objective of **First Trust Nasdaq Cybersecurity ETF** (the "First Trust ETF") is to replicate, to the extent possible, the performance of an index of U.S. companies in the cybersecurity industry, initially the Nasdaq CTA Cybersecurity IndexTM.

The Nasdaq CTA Cybersecurity Index[™] is designed to track the performance of companies engaged in the cybersecurity segment of the technology and industrials sectors. It includes companies primarily involved in the building, implementation, and management of security protocols applied to private and public networks, computers, and mobile devices in order to provide protection of the integrity of data and network operations.

Risk

The First Trust ETF provides exposure to its index by investing all or substantially all of its assets in an underlying U.S. index fund known as First Trust Nasdaq Cybersecurity ETF (the "Underlying Fund"), which is managed by the First Trust ETF's portfolio advisor.

The risks associated with an investment in the First Trust ETF is discussed in the First Trust ETF's most recent prospectus.

Results of Operations

General

The First Trust ETF's net asset value as of June 30, 2022 was \$26,235,278 or \$30.16 per unit. The First Trust ETF's net asset value as of December 31, 2021 was \$32,756,587 or \$39.00 per unit.

For the six-month period ended June 30, 2022, the First Trust ETF paid total cash distributions per unit of \$0.4199. In addition, the First Trust ETF declared cash distributions per unit of \$0.0036 for record date of June 30, 2022 with payment date of July 8, 2022.

Investment Performance

For the six-month period ended June 30, 2022, the First Trust ETF returned -22.46% compared to the S&P 500® Index (the "benchmark") return of -18.26%. Unlike the benchmark, the First Trust ETF's return is net of fees and expenses.

The First Trust ETF's only holding, the Underlying Fund, held 38 equity securities as of June 30, 2022. The top ten equity holdings for the Underlying Fund accounted for 46.54% of the portfolio within the Underlying Fund.

The Underlying Fund underperformed the benchmark during the reporting period. The Underlying Fund had a heavy overweight of Information Technology, which was the third worst performing sector within the benchmark. Stock selection within Information Technology also contributed to underperformance. Additionally, currency effects contributed to the underperformance as the U.S. dollar appreciated significantly relative to leading global currencies during the period. The underperformance was mitigated by both stock selection within and an overweight allocation to Industrials.

The Underlying Fund's top five stocks by contribution to return were Thales S.A., Mandiant, Inc., SailPoint Technologies Holdings, Inc., Leidos Holdings, Inc., and ManTech International Corporation. The bottom five stocks by contribution to return were Cloudflare, Inc., Zscaler, Inc., Cisco Systems, Inc., Okta, Inc., and Accenture PLC.

Recent Developments

Cybercrime remains elevated as government agencies, hospital networks, corporations, energy companies and others face constant network threats. Companies must protect against corporate espionage, loss of client data, unauthorized computer access and much more at a time when more users are remotely connecting to networks outside of the traditional corporate firewall. Cybersecurity solutions must be dynamic as attackers quickly adapt to new solutions. Cloud solutions have been increasingly adopted and a new set of highly scalable businesses built on

new security solution sets, such as zero-trust, have emerged and attracted large amounts of corporate spending. While new technology solutions must be protected, existing ones also require securing. This has enabled the market for cybersecurity solutions to continue expanding and offers investors securities with generally high growth rates relative to the broader market. In fact, according to Statista, spending on cybersecurity was nearly \$41B in 2019 and is estimated to have eclipsed \$54B in 2021. The Credit Suisse CIO survey provides an insight into possible corporate spending initiatives and expected areas of focus for CAPEX and Research & Development. While hyperscale cloud migration is the top priority, five of the top ten corporate spending priorities are cybersecurity related for CIOs. Within technology, Cybersecurity is expected to remain more defensive as the elevated threat profile induces companies to continue investing in security initiatives. Recent market weakness has brought multiples closer to historical average and may present an opportunity for long-term investors.

Related Party Transactions

FT Portfolios Canada Co. is the Manager of the First Trust ETF and is a Canadian affiliate of First Trust Advisors L.P., the investment advisor (the "Advisor") of the First Trust ETF.

Pursuant to terms of the declaration of trust of the First Trust ETF, the Manager provides or arranges for all management, administrative and other services required by the First Trust ETF. The Manager receives a management fee from the First Trust ETF. For further details, please see "Management Fees".

The Manager has retained the Advisor to provide certain services to the First Trust ETF pursuant to an investment advisory agreement. The Advisor receives advisory fees from the Manager out of the management fee.

Financial Highlights

The following tables show selected key financial information about the First Trust ETF and are intended to help you understand the First Trust ETF's financial performance for the past five years. This information is derived from the First Trust ETF's current unaudited interim and audited annual financial statements.

Net Asset Value per Unit

CIBR	Jun. 30, 2022	Dec. 31, 2021 ^(a)	Dec. 31, 2020	Dec. 31, 2019	Dec. 31, 2018	Dec. 31, 2017
Net asset value, beginning of period/year ⁽¹⁾	\$39.00	\$30.39	\$27.84	\$23.94	\$25,29	\$22.86
Increase (Decrease) from operations:	Ţ.	7	* =::•:		+ =====	
Total revenue	0.02	0.50	0.38	0.43	0.48	0.56
Total expenses	(0.03)	(0.16)	(0.27)	(0.28)	(0.27)	(0.24)
Realized gains (losses) for the period/year	0.89	4.29	(5.35)	2.04	(0.28)	4.81
Unrealized gains (losses) for the period/year	(8.86)	2.44	0.27	1.90	(1.49)	0.64
Total increase (decrease) from operations ⁽²⁾	\$(7.98)	\$7.07	\$(4.97)	\$4.09	\$(1.56)	\$5.77
Distributions:						
From income (excluding dividends)	(0.10)	(0.21)	(0.25)	(0.32)	(0.13)	(0.28)
From dividends	-	-	-	-	-	-
From capital gains	-	(0.11)	-	-	(3.05)	-
Return of capital	-	-	-	-	-	-
Total annual distributions(3)	\$(0.10)	\$(0.32)	\$(0.25)	\$(0.32)	\$(3.18)	\$(0.28)
Net asset value, end of period/year ⁽⁴⁾	\$30.16	\$39.00	\$30.39	\$27.84	\$23.94	\$25.29

⁽a) Effective February 17, 2021, the First Trust ETF is fully invested in the Underlying Fund.

Ratios and Supplemental Data

CIBR	Jun. 30, 2022	Dec. 31, 2021 ^(a)	Dec. 31, 2020	Dec. 31, 2019	Dec. 31, 2018	Dec. 31, 2017
Net asset value (000's)	\$26,235	\$32,757	\$4,559	\$2,784	\$2,394	\$3,793
Number of units outstanding	870,000	840,000	150,000	100,000	100,000	150,000
Management expense ratio (1)	0.76%	0.76%	0.76%	0.76%	0.78%	0.76%
Management expense ratio before waivers or absorption	0.78%	0.78%	0.78%	0.78%	0.80%	0.78%
Trading expense ratio ⁽²⁾	0.00%	0.02%	0.03%	0.05%	0.03%	0.03%
Portfolio turnover rate ⁽³⁾	28.75%	148.99%	431.90%	173.25%	370.25%	321.12%

⁽a) Effective February 17, 2021, the First Trust ETF is fully invested in the Underlying Fund.

⁽¹⁾ This information is provided as at June 30, 2022 and December 31 of the years shown and is prepared under IFRS.

⁽²⁾ Net asset value and distributions are based on the actual number of units outstanding at the relevant time. The increase/decrease from operations is based on the weighted average number of units outstanding over the period/year.

⁽³⁾ Distributions were paid in cash or reinvested in additional units of the First Trust ETF, or both. Non-cash distributions are reinvested in additional units of the First Trust ETF and subsequently consolidated. Neither the number of units held by the unitholder, nor the net asset per unit of the First Trust ETF change as a result of any non-cash distributions.

⁽⁴⁾ This table is not intended to be a reconciliation of beginning to ending net asset value per unit.

⁽¹⁾ Management expense ratio is based on total expenses (excluding commissions and other portfolio transaction costs) for the stated period/year, including the First Trust ETF's proportionate share of the MER of the Underlying Fund in which the First Trust ETF has invested, and is expressed as an annualized percentage of daily average net asset value during the period/year.

⁽²⁾ The trading expense ratio represents total commissions and other portfolio transaction costs expressed as an annualized percentage of daily average net asset value during the period/year. This includes the First Trust ETF's proportionate share of the commissions of Underlying Fund in which the First Trust ETF has invested.

⁽³⁾ The First Trust ETF's portfolio turnover rate indicates how actively the First Trust ETF's portfolio advisor manages its portfolio investments. A portfolio turnover rate of 100% is equivalent to the First Trust ETF buying and selling all of the securities in its portfolio once in the course of the period/year. The higher a First Trust ETF's portfolio turnover rate in a period/year, the greater the trading cost payable by the First Trust ETF in the period/year, and the greater the chance of an investor receiving taxable capital gains in the period/year. There is not necessarily a relationship between high turnover rate and the performance of a First Trust ETF.

Management Fees

The First Trust ETF will pay the Manager a management fee of 0.15% based on the average daily NAV of the First Trust ETF. The management fee, plus applicable taxes including HST, will be accrued daily and paid monthly in arrears. The Manager may, from time to time in its discretion, waive all or a portion of the management fee charged at any given time.

The First Trust ETF will bear the Underlying Fund's management fee of 0.60% per annum on average daily net assets on the First Trust ETF's portfolio assets invested in the Underlying Fund. Accordingly, the management fee cost to unitholders of their investment will be 0.75% per annum of NAV of the First Trust ETF plus applicable taxes.

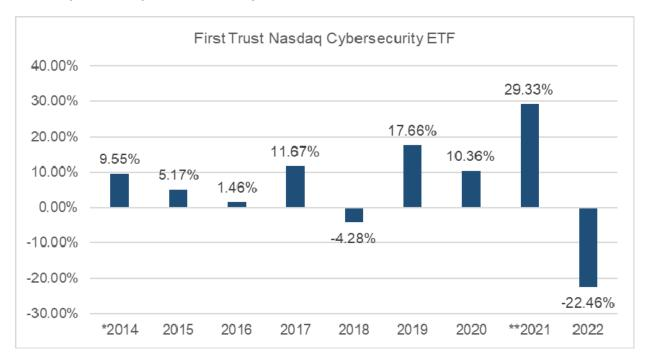
Past Performance

General

The past performance information shown assumes that all distributions made by the First Trust ETF in the period/years shown were reinvested in additional securities of the First Trust ETF. The performance information does not take into account sales, redemption, distribution or other optional charges that would have reduced returns or performance. How the First Trust ETF has performed in the past does not necessarily indicate how it will perform in the future.

Year by Year Returns

The bar chart below shows the First Trust ETF's performance for the six-month period ended June 30, 2022, for the years ended December 31, and for the period from commencement of operations to December 31, 2014 and illustrates how the investment fund's performance has changed from year to year. The chart also shows, in percentage terms, how much an investment made on the first day of each financial year would have grown or decreased by the last day of each financial year.



^{*}First Trust ETF Commencement: October 30, 2014

^{**}Effective February 17, 2021, the First Trust ETF is fully invested in the Underlying Fund.

Summary of Investment Portfolio

The table below sets out the percentage (based on total net asset value) of the First Trust ETF's holdings as at June 30, 2022. This summary of portfolio holdings may change due to ongoing portfolio transactions of the First Trust ETF. Daily and quarterly updates are available at www.firsttrust.ca.


Holdings	% of ETF Total Net Asset Value
First Trust Nasdaq Cybersecurity ETF	99.98%
Cash and Cash Equivalents	0.04%
Other Assets, Less Liabilities	-0.02%_
Total	100.00%


Portfolio Breakdown

The table below sets out the percentage (based on total net asset value) of the First Trust ETF's portfolio as at June 30, 2022.

Holdings	% of ETF Total Net Asset Value
Exchange-Traded Fund	99.98%
Cash and Cash Equivalents	0.04%
Other Assets, Less Liabilities	-0.02%
Total	100.00%







FT Portfolios Canada Co.

40 King Street West, Suite 5102 Scotia Plaza, Box 312 Toronto, Ontario M5H 3Y2

www.firsttrust.ca